Letters Cite This: Org. Lett. 2019, 21, 3072–3076

Visible-Light-Promoted [5 + 1] Annulation Initiated by Electron-Donor—Acceptor Complexes: Synthesis of Perfluoroalkyl-s-Triazines

Rui Wang,[†] Lili Wang,[†] Qin Xu,[‡] Bao-Yi Ren,^{*,‡} and Fushun Liang^{*,†,§}

[†]Department of Chemistry, Northeast Normal University, Changchun 130024, China

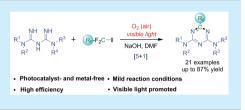
[‡]College of Applied Chemistry, Shenyang University of Chemical Technology, Shenyang 110142, China

[§]College of Chemistry, Liaoning University, Shenyang 110036, China

Organic

Supporting Information

ABSTRACT: A visible-light-promoted electron-donor—acceptor (EDA) complex-initiated [5 + 1] annulation between biguanides and perfluoroalkyl halides for the construction of perfluoroalkyl-*s*-triazines has been developed. It was found that both visible light and dioxygen in the air are favorable for the reaction. A radical—polar crossover mechanism was proposed, in which sequential SET, radical combination, HF elimination, electrocyclization, and aromatization are involved.



T riazines represent one class of significant aza-heterocycles because of their broad applications in biology,¹ pharmaceutics,² and optoelectronics.³ Therefore, the development of mild and efficient methods for constructing triazine heterocycles is of great importance. In particular, biguanides can be used as effective building blocks for the assembly of *s*-triazines because of their unique structural features. Representative preparation routes involve acylation/cyclization of biguanides with the appropriate esters (Figure 1a),⁴ and transition-metal-catalyzed reactions of biguanides and selected alcohols^{5a} or dihaloalkenes^{5b} under thermal conditions (Figure 1b,c).⁵ In our recent research, we have developed a visible-light-promoted three-component [2 + 1 + 3] pyrimidine

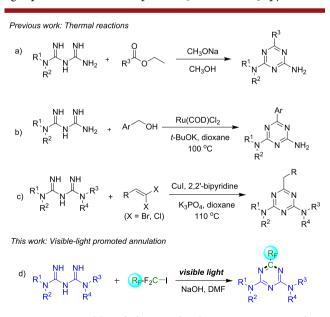


Figure 1. Assembly of functionalized triazines starting from biguanidine substrates.

synthesis mediated by electron donor–acceptor (EDA) complexes⁶ formed between enolate anions and perfluoroalkyl halides.⁷ As a continuation of the research, herein we report the unprecedented [5 + 1] annulation of biguanides and perfluoroalkyl iodides under photoconditions, giving rise to the 6-perfluoroalkyl-s-triazine scaffold (Figure 1d). It is known that the introduction of fluorine(s) into triazine rings can strongly modify the lipophilicity, bioactivity, and metabolic stability of drugs^{8a,b} and improve the properties of organic optoelectronic materials.^{8c} The reaction has the advantages of relatively broad scope, high efficiency, and mild, metal-free conditions.

Our initial investigation focused on optimization of the conditions with the model reaction of metformin hydrochloride (1a) and perfluorobutyl iodide (2a) (1.1 equiv) in the presence of a base (5.1 equiv) (Tables 1 and S1). The major parameters included the light source and solvent. Under 36 W CFL irradiation, the reaction in dichloromethane could not afford the [5 + 1] annulation product 3a (entry 1). The structure of 3a, which was unambiguously confirmed by singlecrystal X-ray diffraction, is supposed to be formed via EDAcomplex-initiated [5 + 1] annulation. Other solvents examined included THF, DMSO, DMF, MeCN, and toluene (entries 2-6), and DMF proved to be most efficient, giving 3a in 78% yield in 6 h (entry 4). As for light sources investigated, the reactions under ambient light and 12 W blue LEDs also proceeded, but the yield decreased (entries 7 and 8). However, the reaction conducted in the dark led to a lower yield (11 h, entry 9), illustrating that visible light is critical in promoting the reaction. One of the main findings is that dioxygen in the air may enhance the reaction efficiency. Comparatively, the reaction performed under an atmosphere of N₂ gave merely a trace amount of product (entry 10). We suspect that dioxygen in the reaction system might be beneficial for the single electron transfer (SET) process involved in the reaction (see

Received: February 21, 2019 Published: April 17, 2019

Table 1. Optimization of the Reaction Conditions^a

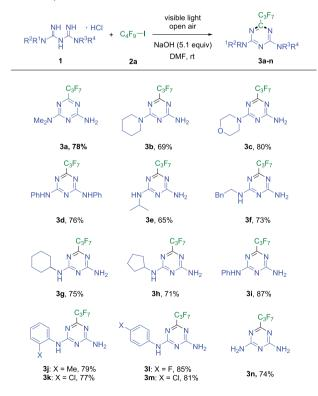
Me ₂ N H	$ \begin{array}{c} NH \\ HCI + C_4F_9 - I \\ NH_2 \end{array} $ 2a	light solvent, rt NaOH	C ₃ F ₇ Me ₂ N N NH	H2 3
entry	light source	solvent	time (h)	yield (%) ^b
1	36 W CFL	DCM	12	n.r.
2	36 W CFL	THF	18	15
3	36 W CFL	DMSO	18	trace
4	36 W CFL	DMF	6	78
5	36 W CFL	MeCN	8	60
6	36 W CFL	toluene	12	n.r.
7	ambient light	DMF	6	65
8	12 W blue LEDs	DMF	6	55
9	in the dark	DMF	11	48
10 ^c	36 W CFL	DMF	4	trace

^{*a*}Reactions were carried out with 1a (0.5 mmol), 2a (1.1 equiv), and NaOH (5.1 equiv) in 1 mL of solvent in the open air. ^{*b*}Isolated yields. ^{*c*}The reaction was performed under an atmosphere of N_2 .

Scheme 6). Finally, we confirmed the best conditions in this screen involved a 36 W CFL, NaOH, and DMF at 0.5 M concentration in the open air.

With the optimized conditions in hand (Table 1, entry 4), we set out to examine the reaction scope. A range of biguanides were examined in the following work (Scheme 1). In particular, N,N- and N,N'-disubstituted biguanides were suitable, giving 3a-d in fairly good yields (69–80%). A variety

Scheme 1. Reaction of Biguanides with Perfluorobutyl Iodide: Synthesis of s-Triazines a,b,c

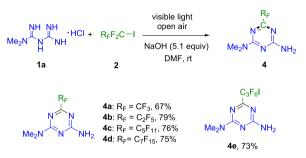


^{*a*}Reaction conditions: 1 (1 mmol), 2a (1.1 equiv), and NaOH (5.1 equiv) in DMF (2 mL). ^{*b*}1.0 equiv of NaOH was used to neutralize HCl from 1. ^{*c*}Isolated yields are shown.

of monosubstituted biguanides reacted with 2a under the standard conditions, giving 3e-h in moderate yields (65–75%). A monosubstituted biguanide with *N*-aryl groups, including electron-withdrawing or -donating substituents at the *ortho* or *para* position of the phenyl ring, reacted smoothly with 2a under the optimized conditions, affording 3f-m in moderate to high yields (71–87%). Moreover, nonsubstituted biguanide afforded perfluoropropylated *s*-triazine 3n in 74% yield.

To further examine the scope and utility of this reaction, the scope of perfluoroalkyl halides was examined (Scheme 2). 1,1-

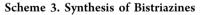


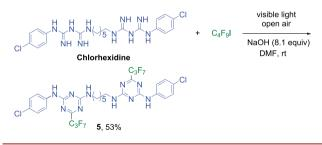


^{*a*}Reaction conditions: **1a** (1 mmol), **2** (1.1 equiv), and NaOH (5.1 equiv) in DMF (2 mL). ^{*b*}1.0 equiv of NaOH was used to neutralize HCl from **1a**. ^{*c*}Isolated yields are shown.

Dimethylbiguanide hydrochloride was reacted with various perfluoroalkyl iodides under the optimized conditions. As a result, 6-perfluoroalkyl-s-triazines $4\mathbf{a}-\mathbf{e}$ with different carbon chain lengths were obtained efficiently. The yields corresponding to different perfluoroalkyl chains were 67% for $-C_3$ (4a), 79% for $-C_2F_5$ (4b), 76% for $-C_3F_{11}$ (4c), and 75% for $-C_7F_{15}$ (4d). Mixed-halogen perfluoroalkyl-containing product 4e was also obtained in 73% yield.

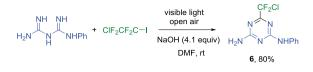
Bistriazine **5** was successfully assembled in 53% yield starting from bioactive chlorhexidine, which contains two chemically linked biguanide moieties (Scheme 3). All of the above results (Schemes 1-3) demonstrate the scope and efficiency of the EDA-complex-initiated [5 + 1] annulation reaction.





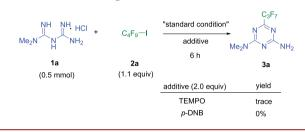
Aminotriazine derivatives have been reported in pharmacological studies, particularly as neuronal voltage-gated sodium channel blockers and diuretics.⁹ To demonstrate a synthetic application of the present methodology, we synthesized 6-(chlorodifluoromethyl)- N^2 -phenyl-1,3,5-triazine-2,4-diamine (6, CAS no. 53387-73-8), a compound with postemergence herbicidal activity,¹⁰ in 80% yield upon irradiation of 1-(diaminomethylene)-3-phenylguanidine and 1-chloro-1,1,2,2tetrafluoro-2-iodoethane in DMF in the open air (Scheme 4).

Scheme 4. Synthesis of s-Triazine 6 with Herbicidal Activity



To probe whether SET and radical intermediates are involved in this visible-light-mediated [5 + 1] annulation reaction, a series of control experiments were conducted (Scheme 5). 2,2,6,6-Tetramethylpiperidine-*N*-oxyl (TEMPO),





an efficient free radical scavenger, was introduced under otherwise identical conditions, and only a trace amount of 3awas observed. In the presence of *p*-dinitrobenzene (*p*-DNB), a SET inhibitor, the reaction was completely inhibited. Taken together, these observations indicate that a mechanism involving radical and SET pathways is most likely.

To gain insight into the mechanism of the visible-lightmediated [5 + 1] annulation, we performed UV-vis spectroscopic measurements on various combinations of 1a, 2a, and NaOH in DMF (Figure 2). Although 1a and 2a are transparent to light, a distinct coloration can be observed upon mixing of 1a and 2a in the presence of NaOH (Figure 2, top),

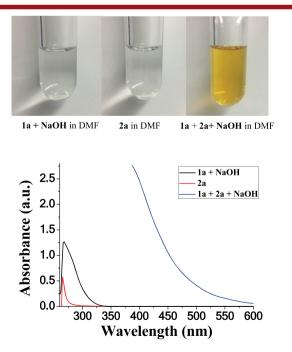
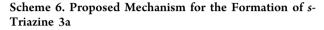
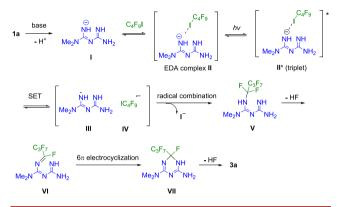


Figure 2. (top) Photographs showin the formation of the colored EDA complex (yellow) upon addition of 2a to a solution of 1a + NaOH. (bottom) Optical absorption spectra in DMF: [1a + NaOH] = 0.0001 M; [2a] = 0.002 M; [1a + 2a + NaOH] = 0.4 M.

indicating the formation of the EDA complex. The absorption band corresponding to the EDA complex red-shifts to the visible region (blue line in Figure 2, bottom). In addition, a quantum yield (Φ) of 0.03 was determined with the model reaction ($\lambda = 400$ nm), which might indicate a radical combination mechanism (see the Supporting Information).¹¹

On the basis of the above results, a tandem radical-polar crossover mechanism leading to *s*-triazines was proposed (Scheme 6).¹² (i) In the presence of base, a biguanide anion





intermediate I is generated, which interacts with perfluorobutyl iodide to form EDA complex II. (ii) Photoirradiation affords the excited triplet species I* (heavy-atom effect). (iii) Collapse of complex II* via SET leads to the generation of nitrogen radical¹³ III and C_4F_9I radical anion (solvent cage molecule). (iv) C–N radical combination gives the key intermediate V_{1}^{14} which eliminates HF (in the presence of base), delivering triazatriene VI. (v) 6π electrocyclization¹⁵ and subsequent aromatization afford the final s-triazine 3a. In the visible-lightmediated heterocycle construction cascade,¹⁶ triazines are constructed in formal [5 + 1] annulations by simultaneous buildup of two C-N bonds. The role of dioxygen in the reaction system was tentatively elucidated. On one hand, singlet dioxygen might be generated through energy transfer from the triplet excited state of II*.^{17,18} On the other hand, singlet dioxygen is supposed to be beneficial for the SET between biguanide anion and perfluoroalkyl halides, just like an electron shuttle.^{19,20}

In summary, an unprecedented visible-light-promoted [5 + 1] annulation between biguanides and perfluoroalkyl halides under mild conditions (visible light, metal-free) has been developed. 6-Perfluoroalkyl-s-triazines were assembled via a sequence of SET, radical coupling, HF elimination, electrocyclization, and aromatization. Both visible light and dioxygen in the air are favorable for the reaction. Consecutive energy transfer and electron transfer events were suspected to be involved in the reaction system, which not only helps to elucidate the effect of dioxygen on the reaction but also makes the chemistry more intriguing. These perfluoroalkyl-containing s-triazines prepared in one pot might find vast applications in the medicine and materials areas. This work demonstrates the power and potential of electron-donor-acceptor complexes in photosynthetic chemistry. The extension of this work to polymer synthesis is currently in progress in our laboratory.

Organic Letters

ASSOCIATED CONTENT

S Supporting Information

The Supporting Information is available free of charge on the ACS Publications website at DOI: 10.1021/acs.or-glett.9b00655.

Experimental procedures, optimization tables, and characterization data for all of the products (PDF)

Accession Codes

CCDC 1840269 contains the supplementary crystallographic data for this paper. These data can be obtained free of charge via www.ccdc.cam.ac.uk/data_request/cif, or by e-mailing data_request@ccdc.cam.ac.uk, or by contacting The Cambridge Crystallographic Data Centre, 12 Union Road, Cambridge CB2 1EZ, U.K.; fax: +44 1223 336033.

AUTHOR INFORMATION

Corresponding Authors

*E-mail: renbaoyi@syuct.edu.cn. *E-mail: fsliang@lnu.edu.cn.

ORCID ®

Bao-Yi Ren: 0000-0001-5879-3291 Fushun Liang: 0000-0003-4195-3863

Notes

The authors declare no competing financial interest.

ACKNOWLEDGMENTS

Financial support from the National Natural Science Foundation of China (21372039), the Innovative Talents Supporting Project of Higher Education Institutions in Liaoning Province (2018478), and the Scientific Research Fund of Liaoning Province (LT2017010 and 20180550539) is greatly acknowledged.

REFERENCES

(1) (a) de Campos Ventura, B.; de Angelis, D. D. d. F.; Marin-Morales, M. A. Pestic. Biochem. Physiol. 2008, 90, 42. (b) Campion, D. Bull. Entomol. Res. 1971, 61, 351. (c) Unger, T. A. Pesticide Synthesis Handbook; Noyes Publications: Park Ridge, NJ, 1996. (d) Liu, C. L. The World Pesticide Manual: Herbicides; Chemical Industry Press: Beijing, 2002; pp 23-227.

(2) (a) Rowan, A. J.; Ramsay, R. E.; Collins, J. F.; Pryor, F.; Boardman, K. D.; Uthman, B. M.; Spitz, M.; Frederick, T.; Towne, A.; Carter, G. S.; Marks, W.; Felicetta, J.; Tomyanovich, L. M. Neurology **2005**, 64, 1868. (b) Mohajeri, S. A.; Ebrahimi, S. A. J. Sep. Sci. **2008**, 31, 3595. (c) Doyle, L.; Palejwalla, M. M.; Jack, G. Lancet **1960**, 275, 206. (d) Pomarnacka, E.; Bednarski, P.; Grunert, R.; Reszka, P. Acta Polym. Pharm. **2004**, 61, 461. (e) Negwer, M. Organic-Chemical Drugs and Their Synonyms; Wiley-VCH: Weinheim, Germany, 2001.

(3) (a) An, Z.; Zheng, C.; Tao, Y.; Chen, R.; Shi, H.; Chen, T.; Wang, Z. X.; Li, H.; Deng, R.; Liu, X.; Huang, W. Nat. Mater. **2015**, 14, 685. (b) Cai, S.; Shi, H.; Tian, D.; Ma, H.; Cheng, Z.; Wu, Q.; Gu, M.; Huang, L.; An, Z.; Peng, Q.; Huang, W. Adv. Funct. Mater. **2018**, 28, 1705045. (c) Inomata, H.; Goushi, K.; Masuko, T.; Konno, T.; Imai, T.; Sasabe, H.; Brown, J.; Adachi, C. Chem. Mater. **2004**, 16, 1285.

(4) (a) Shaw, J.; Gross, F. J. Org. Chem. 1959, 24, 1809. (b) Shapiro,
S. L.; Parrino, V. A.; Freedman, L. J. Org. Chem. 1960, 25, 379.
(c) Shapiro, S. L.; Isaacs, E. S.; Parrino, V. A.; Freedman, L. J. Org. Chem. 1961, 26, 68.

(5) (a) Zeng, M.; Xie, Z.; Cui, D.-M.; Zhang, C. Org. Biomol. Chem.
 2018, 16, 6140. (b) Zeng, M.; Wang, T.; Cui, D.-M.; Zhang, C. New J. Chem. 2016, 40, 8225. (c) Zhang, C.; Ban, M.-T.; Zhu, K.; Zhang, L.-

Y.; Luo, Z.-Y.; Guo, S.-N.; Cui, D.-M.; Zhang, Y. Org. Lett. 2017, 19, 3947.

(6) EDA complexes have recently found exciting applications in organic synthesis. For selected examples, see: (a) Arceo, E.; Jurberg, I. D.; Álvarez-Fernández, A.; Melchiorre, P. Nat. Chem. 2013, 5, 750. (b) Nappi, M.; Bergonzini, G.; Melchiorre, P. Angew. Chem., Int. Ed. 2014, 53, 4921. (c) Silvi, M.; Arceo, E.; Jurberg, I. D.; Cassani, C.; Melchiorre, P. J. Am. Chem. Soc. 2015, 137, 6120. (d) Kandukuri, S. R.; Bahamonde, A.; Chatterjee, I.; Jurberg, I. D.; Escudero-Adán, E. C.; Melchiorre, P. Angew. Chem., Int. Ed. 2015, 54, 1485. (e) Quint, V.; Morlet-Savary, F.; Lohier, J.-F.; Lalevee, J.; Gaumont, A.-C.; Lakhdar, S. J. Am. Chem. Soc. 2016, 138, 7436. (f) Spell, M. L.; Deveaux, K.; Bresnahan, C. G.; Bernard, B. L.; Sheffield, W.; Kumar, R.; Ragains, J. R. Angew. Chem., Int. Ed. 2016, 55, 6515. For C-S coupling, see: (g) Liu, B.; Lim, C.-H.; Miyake, G. M. J. Am. Chem. Soc. 2017, 139, 13616. For reviews, see: (h) Lima, C. G. S.; de M. Lima, T.; Duarte, M.; Jurberg, I. D.; Paixão, M. W. ACS Catal. 2016, 6, 1389. (i) Postigo, A. Eur. J. Org. Chem. 2018, 2018, 6389.

(7) (a) Wang, R.; Guan, W.; Han, Z.-B.; Liang, F.; Suga, T.; Bi, X.; Nishide, H. Org. Lett. **201**7, 19, 2358. (b) Fu, Q.; Wang, R.; Liang, F.; Guan, W. Org. Biomol. Chem. **2018**, 16, 8950.

(8) (a) Müller, K.; Faeh, C.; Diederich, F. Science 2007, 317, 1881.
(b) Hagmann, W. K. J. Med. Chem. 2008, 51, 4359. (c) Babudri, F.; Farinola, G. M.; Naso, F.; Ragni, R. Chem. Commun. 2007, 1003.

(9) (a) Ma, X.; Poon, T.-Y.; Wong, P. T. H.; Chui, W.-K. Bioorg. Med. Chem. Lett. 2009, 19, 5644. (b) Shapiro, S. L.; Parrino, V. A.; Geiger, K.; Kobrin, S.; Freedman, L. J. Am. Chem. Soc. 1957, 79, 5064.
(10) Cross, B.; Feeny, R. W. (American Cyanamide Company). Substituted s-triazines as herbicidal agents. U.S. Patent 3,932,167, 1976.

(11) However, a radical chain mechanism cannot be completely ruled out, as one reviewer kindly pointed out.

(12) For radical-polar crossover reaction, see: (a) Kischkewitz, M.; Okamoto, K.; Mück-Lichtenfeld, C.; Studer, A. Science 2017, 355, 936. (b) Lampard, C.; Murphy, J. A.; Lewis, N. J. Chem. Soc., Chem. Commun. 1993, 295.

(13) For the formation of N-centered radicals, see: (a) Prier, C. K.;
Rankic, D. A.; MacMillan, D. W. C. *Chem. Rev.* 2013, 113, 5322.
(b) Condie, A. G.; González-Gómez, J. C.; Stephenson, C. R. J. J. Am. *Chem. Soc.* 2010, 132, 1464.

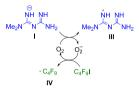
(14) For radical-radical cross-coupling, see: (a) Wang, C. Y.; Qin, J.; Shen, X. D.; Riedel, R.; Harms, K.; Meggers, E. Angew. Chem., Int. Ed. 2016, 55, 685. (b) Yerien, D. E.; Barata-Vallejo, S.; Camps, B.; Cristófalo, A. E.; Cano, M. E.; Uhrig, M. L.; Postigo, A. Catal. Sci. Technol. 2017, 7, 2274. (c) Nappi, M.; Bergonzini, G.; Melchiorre, P. Angew. Chem., Int. Ed. 2014, 53, 4921. (d) Li, M.; Berritt, S.; Matuszewski, L.; Deng, G.; Pascual-Escudero, A.; Panetti, G. B.; Poznik, M.; Yang, X.; Chruma, J. J.; Walsh, P. J. J. Am. Chem. Soc. 2017, 139, 16327. (e) Deng, G.; Li, M.; Yu, K.; Liu, C.; Liu, Z.; Duan, S.; Chen, W.; Yang, X.; Zhang, H.; Walsh, P. J. Angew. Chem., Int. Ed. 2019, 58, 2826.

(15) For 6π electrocyclization, see: (a) Creech, G. S.; Kwon, O. J. Am. Chem. Soc. **2010**, 132, 8876. (b) Yotphan, S.; Bergman, R. G.; Ellman, J. A. J. Am. Chem. Soc. **2008**, 130, 2452. (c) Mora-Radó, H.; Bialy, L.; Czechtizky, W.; Méndez, M.; Harrity, J. P. A. Angew. Chem., Int. Ed. **2016**, 55, 5834. (d) Maynard, D. F.; Okamura, W. H. J. Org. Chem. **1995**, 60, 1763. (e) Svyaschenko, Y. V.; Barnych, B. B.; Volochnyuk, D. M.; Shevchuk, N. V.; Kostyuk, A. N. J. Org. Chem. **2011**, 76, 6125. (f) Komkov, A. V.; Komendantova, A. S.; Menchikov, L. G.; Chernoburova, E. I.; Volkova, Y. A.; Zavarzin, I. V. Org. Lett. **2015**, 17, 3734. (g) Münster, N.; Parker, N. A.; van Dijk, L.; Paton, R. S.; Smith, M. D. Angew. Chem., Int. Ed. **2017**, 56, 9468. (h) Si, X.; Jia, Y.; Luan, X.; Yang, L.; Pei, Y.; Zhou, W. Angew. Chem., Int. Ed. **2019**, 58, 2660.

(16) For visible-light-mediated heterocycle construction, see: (a) Chen, J.-R.; Hu, X.-Q.; Lu, L.-Q.; Xiao, W.-J. Acc. Chem. Res. **2016**, 49, 1911. (b) Chen, J.-R.; Hu, X.-Q.; Lu, L.-Q.; Xiao, W.-J. Chem. Soc. Rev. **2016**, 45, 2044. (c) Koike, T.; Akita, M. Acc. Chem. Res. **2016**, 49, 1937. (17) For an example of energy transfer derived from an EDA complex, see: (a) da Silva, G. P.; Ali, A.; da Silva, R. C.; Jiang, H.; Paixão, M. W. Chem. Commun. 2015, 51, 15110. For examples of energy transfer to dioxygen, see: (b) Fan, W. G.; Li, P. X. Angew. Chem., Int. Ed. 2014, 53, 12201. (c) Greer, A. Acc. Chem. Res. 2006, 39, 797.

(18) When the reaction of 1a and 2a was performed in the presence of 2,3-dimethylbut-2-ene, a singlet dioxygen trap, the yield of the product 3a decreased significantly, and the Schenck–Alder ene reaction product 7 was detected (Figure S1), indicating the presence of ${}^{1}O_{2}$ in the reaction system. See: (a) Griesbeck, A. G.; Cho, M. Org. *Lett.* 2007, 9, 611. (b) Han, X.; Bourne, R. A.; Poliakoff, M.; George, M. W. *Green Chem.* 2009, 11, 1787.

(19) A plausible dioxygen-facilitated SET process may be as follows:



(20) For nice work on the use of molecular oxygen as a redox catalyst, see: (a) Kranz, D. P.; Griesbeck, A. G.; Alle, R.; Perez-Ruiz, R.; Neudörfl, J. M.; Meerholz, K.; Schmalz, H.-G. Angew. Chem., Int. Ed. 2012, 51, 6000. (b) Higgins, R. F.; Fatur, S. M.; Shepard, S. G.; Stevenson, S. M.; Boston, D. J.; Ferreira, E. M.; Damrauer, N. H.; Rappé, A. K.; Shores, M. P. J. Am. Chem. Soc. 2016, 138, 5451. (c) Lin, S.; Ischay, M. A.; Fry, C. G.; Yoon, T. P. J. Am. Chem. Soc. 2011, 133, 19350. (d) Zhao, Y.; Antonietti, M. Angew. Chem., Int. Ed. 2017, 56, 9336. For oxygen-catalyzed trans-cis thermal isomerization of trans-cycloheptene, see: (e) Inoue, Y.; Ueoka, T.; Hakushi, T. J. Chem. Soc., Perkin Trans. 2 1984, 2053.